





# Social Media Analytics

Meta & Twitter

Monthly Report

1st July – 31st July 2024

## **Performance Overview - Facebook**



# Page Insight



03 TOTAL **POSTS BY PAGE** 

03 **STATIC POSTS** 

**VIDEO POSTS** 

**EVENTS POSTS** 



**Punjab Human Capital Investment** Project







2.2K **PAGE VISITS** 

80.9% profile visits decreased as compared to previous month.



11.4K **PAGE FOLLOWERS** 

5.9K Page followers in previous month

140 Net change in followers

193%% Increase in Growth Rate of Net followers



4.8K **PAGE REACH** 

1.4K Likes from followers 3.4K Likes from Nonfollowers 16

Comment

17

Shares

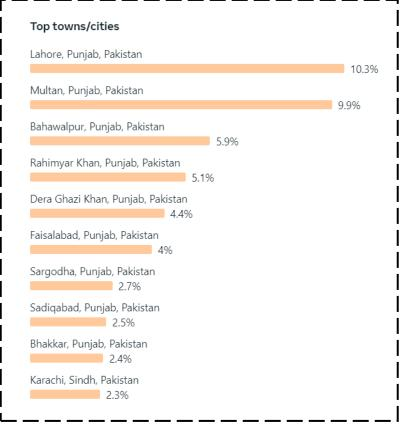
Facebook Page Reach has decreased by 99% as compared to the previous month

# **Performance Overview - Facebook**



# Page Insight





Lahore is the top city with 10.3% where people are engaging the most.

### **Performance Overview - Facebook**



# **Total Number of posts – 03**

#### **Posts Insights**



**6.4K**Total Impressions



**5.4K** Highest Reach (FB)



0 Clicks



118 Engagements



39.3% Engagement Rate

#### **Facebook Top 2 Performing Posts**



2.8K Reach 3.4K Impressions

35 Engagements



1.5K Reach 1.6K Impressions

25 Engagements

On the basis of Engagements

# **Performance Overview - Instagram**



# Page Insight



02 **TOTAL POSTS BY PAGE** 

02 **STATIC POSTS** 

**VIDEO POSTS**  **EVENTS POSTS** 



15 **PAGE VISITS** 

Not enough data to give any insight.



17 **PAGE FOLLOWERS** 

Not enough data to give any insight.



255 **PAGE REACH** 

> 02 Like

Not enough data to give any insight.

Comment

Shares

# **Performance Overview - Instagram**



# **Total Number of posts – 02**

#### **Posts Insights**



188
Total Impressions



178 Highest Reach



**3** Engagements



1.6% Engagement Rate

#### **Instagram Top 2 Performing Posts**



169 Reach 179 Impressions **3** Engagements



9 Reach

9 Impressions 0 Engagements

# **Performance Overview - Twitter**



# Page Insight



O POSTS BY PAGE

O STATIC POSTS O VIDEO POSTS O JOB POSTS O EVENTS POSTS



#### 0 IMPRESSIONS

No post was published in the Month of July 2024



257
PAGE FOLLOWERS

256
Page followers in previous month

Net change in followers

60% Growth Rate in Net followers ENGAGEMENTS

**ENGAGEMENT RATE** 

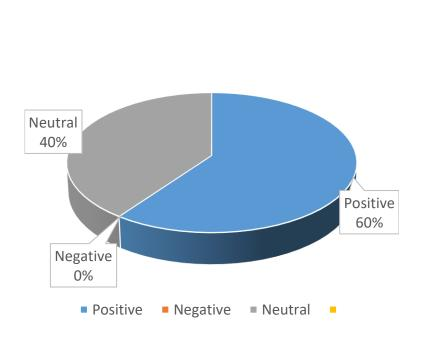
**Profile Visits** 

Mentions

# **Sentiment Overview**

# DATA TENURE: 1st JULY - 31ST JULY 2024 - "10 NEW COMMENTS" SOURCES: PHCIP OFFICIAL META

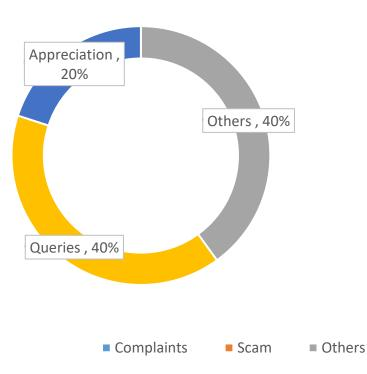
#### SENTIMENTS BREAKDOWN



#### PLATFORM WISE COMMENTS BREAKDOWN



#### **TOPICS BREAKDOWN**









# Thank You